

1/2019 www.alcaplast.com

DISCOVER
4 FLEXI PIPES
INNOVATIONS

NEWS

Flexi pipes PREMIUM AM101/1500L MEDIC ASSISTANT Bath CLICK/CLACK waste and trap with flat overflow

CONTENT

NEW TYPES OF DRAINAGE CHANNELS20

FLEXI PIPES PREMIUM	
AM101/1500L MEDIC ASSISTANT 6 WC Alca MEDIC 8 Barrier-free program 9	
BATH WASTES AND TRAPS	
EXTENSION OF BLACK-MATT PROGRAM	
LINEAR SHOWER DRAINS. 16 Secondary drainage – shower drains APZ1S, APZ101S 16 Shower drain APZ2022 18	






Flexi pipes PREMIUM

We are introducing the new product line of flexi pipes **PREMIUM** that will replace two existing lines – basic **flexi pipes** and **flexi pipes+**.

- Premium quality for the same price
- Made in Czech Republic
- 4 innovations for simple installation and longer lifetime



4

Overview of flexi pipes PREMIUM

A710

Flexi pipe 40×40*



Flexi pipe 50/40×40/50*



Flexi pipe 5/4"×40 plastic

A740

Flexi pipe 5/4"×40 metal









A750

Flexi pipe 5/4"×32/40 plastic



Flexi pipe 5/4"×32/40 metal



Flexi pipe 6/4"×40/50 plastic



Flexi pipe 6/4"×40/50 metal









۸ 7 0 1

Flexi pipe 6/4"×40 plastic

A792

Flexi pipe 6/4"×40 metal

A793

Flexi pipe 6/4" with reduction to 5/4" $\times 50/40$ plastic

A794

Flexi pipe 40-32×32-40*









A7990

Two-component seal 5/4"

A7991

Two-component seal 6/4"

A7992

Two-component seal 1"

A7993

Flexi pipe holder









INFO

Flexi pipes PREMIUM

- Premium quality for the same price
- Made in Czech Republic
- 4 innovations for simple installation and longer lifetime

N Flexi pipes PREMIUM	Replaces flexi pipes	Replaces flexi pipes+
A710	A71	
A720	A72	A702
A730	A73	
A740	A74	
A750	A75	A705
A760	A76	A706
A770	A77	A707
A780	A78	A708
A791	A79	
A792	A790	
A793		
A794		

Pre-wall installation system height adjustable – for people with reduced mobility AM101/1500L MEDIC ASSISTANT



For a higher quality of life

Life brings different periods in which we are dependent on others. Whether after an accident, a surgery or in old age. Medic Assistant facilitates the toileting self-help and allows the user to stay longer in a familiar home environment. It is a long-term solution for independent and quality life.

Comfort for patients and staff

For its exceptional properties Medic Assistant finds use not only in homes for the elderly, but also in nursing homes, hospitals or rehabilitation centers. It helps with the rehabilitation of patients with limited mobility after surgery and reduces the need for assistance of nursing staff.

Alca PLAST®

NEW

Pre-wall installation system height adjustable – for people with reduced mobility AM101/1500LMEDIC ASSISTANT





- 2 Alert system button directly in the support handle
- 3 Continuously adjustable toilet bowl in the range up to 30 cm
- 4 Folding handles
- 5 Toilet paper holder



Load capacity of handle up to 200 kg



Construction load capacity 400 kg

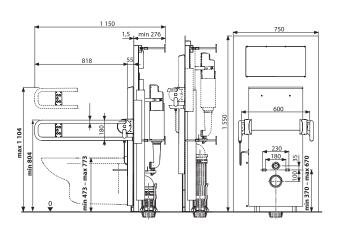



Stainless steel cover panel AISI 316L – high resistance



AM101/1500L MEDIC ASSISTANT

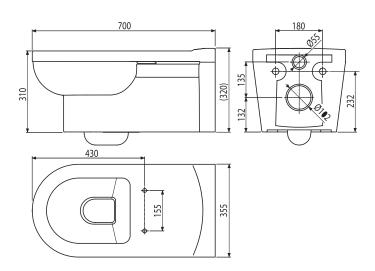
Pre-wall installation system for dry build up, height adjustable – for people with reduced mobility







WC Alca MEDIC
Wall-hung WC for people with reduced mobility



Quantity (packing) WC Alca MEDIC	1 pc
Dimensions (piece)	700×355×400 mm
Weight (piece)	31.15 kg
EAN	8595580504915





INFO

Barrier-free program

Alcaplast offers a comprehensive range of sanitary products for barrier-free bathroom and toilet. More on www.alcaplast.com/en/barrier-free-program



PRE-WALL INSTALLATION SYSTEMS

Pre-wall installation systems for people with reduced mobility | Sanitary ware



AM101/1300H Sádromodul
Pre-wall installation system for dry
build up (plasterboard) – for people
with reduced mobility



AM116/1300H Solomodul Pre-wall installation system for dry build up (self-supporting) – for people with reduced mobility



AM101/1500L MEDIC ASSISTANT
Pre-wall installation system for dry
build up, height adjustable – for people
with reduced mobility



WC Alca MEDIC
Wall-hung WC for people with reduced
mobility

Mounting frames for plumbing fixtures



Mounting frame for handle

A106/1120 Mounting frame for handle



Mounting frame for wash-basin and faucet with built-in trap

A104AVS/1120 Mounting frame for wash-basin and faucet with built-in trap



Remote flushing

MPO10
Remote pneumatic flush for hand operation, white, installation: into the wall



MPO11
Remote pneumatic flush for hand operation, chrome-polished, installation: into the wall



MPO12
Remote pneumatic flush for foot operation, metal, installation: into the floor



INFO

Flush plates with sensor











M370S White (AC power supply)

M371S Chrome-polished (AC power supply)

ASP3
Automatic WC flushing system, chrome, 12 V (AC power supply)

ASP3-K Automatic WC flushing system, metal, 12 V (AC power supply)

ASP3-KT Automatic WC flushing system, metal, manual, 12 V (AC power supply)

M370SB

White (DC battery operated) (E

M371SB

Chrome-polished (DC battery operated)

ASP3-B

Automatic WC flushing system, chrome, 6 V (DC battery operated)

ASP3-KB

Automatic WC flushing system, metal, 6 V (DC battery operated)

ASP3-KBT

Automatic WC flushing system, metal, manual, 6 V (DC battery operated)

LINEAR DRAINS

Waste system



APZ5-EDEN Spa APZ5-SHADE Spa APZ5-TWIN Spa

Waste system for installation in walls (650, 750, 850, 950, 1050 mm)

Corner shower drain



ARZ1

Corner shower drain without an edge for perforated grids



Cover stainless steelpolished



APZ5-SHADE Cover stainless steelmatt



APZ5-TWIN

Cover for embedding tiles



LIFE Stainless steel-matt



GRACE Stainless steelmatt





VIEW Stainless steelmatt



TRITON Stainless steelmatt

WASTES AND TRAPS

Sink wastes and traps



A873

Metal program



A403 Wash-basin trap DESIGN, metal DN32, space saving



A438 Metal elbow DN32, 5/4" nut






Bath waste and traps with flat overflow

This product is designed for manufacturers of freestanding bathtubs. Bath waste and trap is available with standard CLICK/CLACK plug (A516KM) or with an easy clean CLICK/CLACK plug (A516KM).

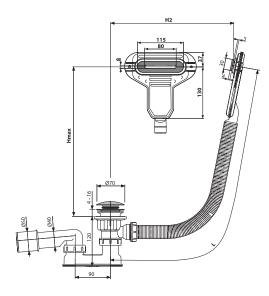






A516CKM

Bath CLICK/CLACK waste and trap with flat overflow, chrome

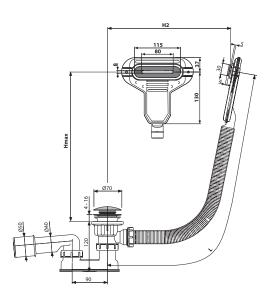


Quantity (packing) A516CKM	20 pcs
Dimensions (piece)	220×360×75 mm
Weight (piece)	0.7118 kg
EAN	8595580561826



A516KM

Bath CLICK/CLACK waste and trap with flat overflow, chrome



Quantity (packing) A516KM	20 pcs
Dimensions (piece)	220×360×75 mm
Weight (piece)	0.6658 kg
EAN	8595580561833




Alca PLAST®

13

NEW

Extension of the Black-matt program

You can now revive your bathroom with more products in black-matt finish. Now we offer also the shower waste and trap A465BLACK-50, bath waste and trap A564BLACK and A4000BLACK. A complete list of products can be found on page 15.



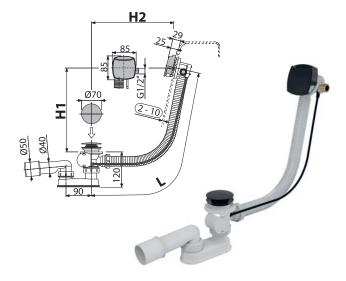
A465BLACK-50

Shower waste and trap CLICK/CLACK, black-matt



A564BLACK

Bath pop-up waste and trap, with overflow filler, black-matt



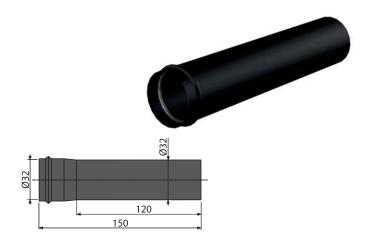
Quantity (packing) A465BLACK-50	30 pc
Dimensions (piece)	125×105×105 mm
Weight (piece)	0.4132 kg
EAN	8595580562717

Quantity (packing) A564BLACK	12 pcs
Dimensions (piece)	380×95×210 mm
Weight (piece)	1.1804 kg
EAN	8595580561420



A4000BLACK

Extension piece DN32, black-matt



Quantity (packing) A4000BLACK	50 pcs
Dimensions (piece)	155×40×40 mm
Weight (piece)	0.0822 kg
EAN	8595580562083



INFO

15

Overview of Black-matt program







APZ1BLACK Shower drain with an edge for perforated grids, black-matt

APZ101BLACK Shower drain with an edge for perforated grids, black-matt

PURE BLACK Grid for shower drain, black-matt



M278 Flush plate for pre-wall installation systems, black-matt Flush plate for pre-wall installation systems, black-matt



M578



A465BLACK-50 Shower waste and trap CLICK/CLACK, black-matt



A55BLACK Bath pop-up waste and trap, black-matt



A507BLACK Bath CLICK/CLACK waste and trap, black-matt



A564BLACK Bath pop-up waste and trap, with overflow filler, black-matt



A400BLACK Wash-basin trap DESIGN DN32, black-matt



A4000BLACK Extension piece DN32, blackmatt



A4320BLACK Wash-basin trap "U" DN32, with coupling nut 5/4", black-matt



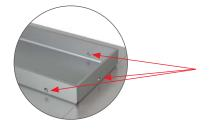
ARV001-BLACK Angle valve with a filter 1/2"×3/8", black-matt



A392BLACK Wash-basin CLICK/CLACK waste 5/4", metal with overflow, big black plug

Secondary drainage – shower drains APZ1S, APZ101S

The current trend in the construction industry places emphasis on new materials and proper waterproofing especially in wooden construction houses. Shower drain must be a compact part of the bathroom. The new technical solution of our linear shower drains APZ1S and APZ101S ensures moisture drainage between the tiles and waterproofing back into the shower drain body.





The new trend - solutions for wooden constructions

- Drainage holes in the shower drain body Ø 3 mm
- Increased protection of bathroom waterproofing


Principle of secondary drainage

Water drains from the shower enclosure through the grid and the shower drain to the waste pipe. Porous sealings or cracks between the tiles and shower drain can cause humidity leakage under the tiles. Our new technical solution of secondary drainage ensures that condensed water from the waterproofing drains through the holes back to the shower drain body. It provides an additional drainage of the shower enclosure.



Professional installation for bathroom without worries

When selecting this type of shower drain it is absolutely necessary to ensure the correct installation and consolidated waterproofing to be sure the function of secondary drainage works well.



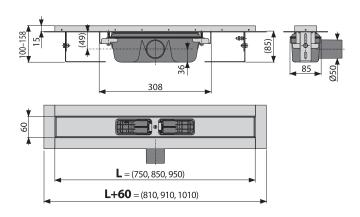
- 1 shower drain ALCA
- 2 odour trap
- 3 foundation slab
- 4 concrete screed
- 5 primer coat
- 6 waterproofing tape
- 7 waterproofing material
- 8 adhesive
- 9 tiles
- 10 flexible filler
- 11 installation legs
- 12 grid ALCA


Alca PLAST®

NEW

APZ1S

Shower drain with an edge for perforated grids (750, 850, 950 mm)

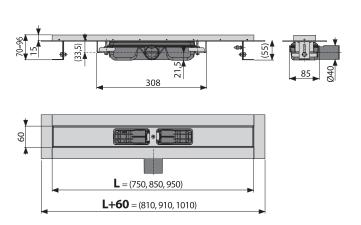




Quantity (packing) APZ1S-750	12 pcs
Dimensions (piece)	820×135×170 mm
Weight (piece)	3.4189 kg
EAN	8595580562236

APZ101S Low

Shower drain with an edge for perforated grids (750, 850, 950 mm)



Quantity (packing) APZ101S-750	12 pcs
Dimensions (piece)	820×135×170 mm
Weight (piece)	3.3011 kg
EAN	8595580562281



Plastic shower drain APZ2022 with stainless steel edge without odour trap

Plastic shower drain APZ2022 without odour trap is based on the standard shower drain APZ22. It is primarily intended for connection to the central trap. Wide variety of design grids.

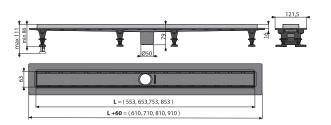


APZ2022 Optimal

Shower drain with a stainless steel edge for perforated grids or tile embedding, without odour trap (550, 650, 750, 850 mm)







Quantity (packing) APZ2022-550	14 pcs
Dimensions (piece)	620×143×106 mm
Weight (piece)	1.2694 kg
EAN	8595580559519



Package content

- Linear shower drain
- Waterproof tape at the length of the linear drain
- Anchoring kit (screws, dowels)
- Installation legs

Grids for linear shower drains APZ2022 Optimal

LINE Stainless steel-polished / Stainless steel-matt



PURE Stainless steel-polished / Stainless steel-matt



CUBE Stainless steel-polished / Stainless steel-matt



DREAM Stainless steel-polished / Stainless steel-matt



BUBLE Stainless steel-polished / Stainless steel-matt



HOPE Stainless steel-polished / Stainless steel-matt



SOLID Stainless steel-matt



TILE Grid for embedding tiles



18



Various combinations of shower drains APZ2012, APZ2022 with odour traps P142 or P138



Ø40 | 40 l/min

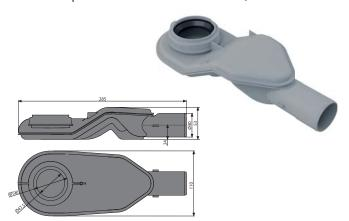
Ø40 | 40 l/min





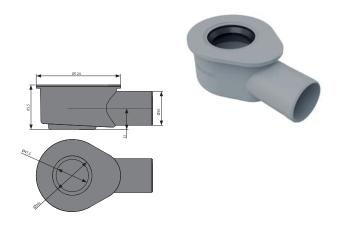


P142
Extra-low trap DN40 for shower drains APZ2012, APZ2022



Quantity (packing) P142	36 pc
Dimensions (piece)	285×110×53 mm
Weight (piece)	0.2056 kg
EAN	8595580560485


P138 Low trap DN50 for shower drains APZ2012, APZ2022



Quantity (packing) P138	28 pcs
Dimensions (piece)	180×124×66 mm
Weight (piece)	0.1359 kg
EAN	8595580559854

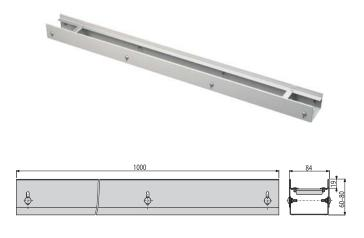
Extention of drainage channels range

There are available new drainage channels with full body without drainage holes.



ADZ331V

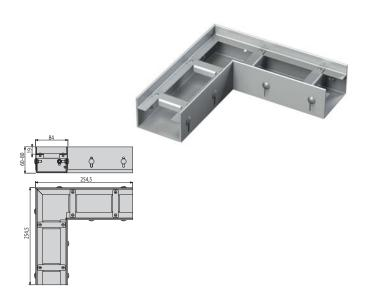
Drainage channel 75 mm adjustable, stainless steel



Quantity (packing) ADZ331V	1 pc	
Dimensions (piece)	1000×84×60 mm	
Weight (piece)	3.5855 kg	
EAN	8595580561468	

ADZ331VR

Drainage corner channel 75 mm adjustable, stainless steel




Quantity (packing) ADZ331VR	
Dimensions (piece)	255×255×60 mm
Weight (piece)	1.9121 kg
EAN	8595580561475



ADZ332V

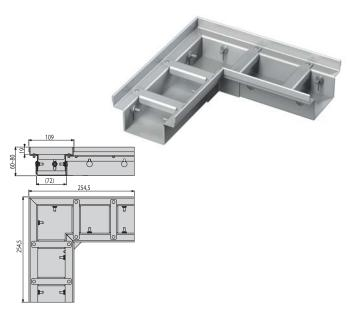
Drainage channel 100 mm adjustable, stainless steel



Quantity (packing) ADZ332V	1 pc	
Dimensions (piece)	1000×109×60 mm	
Weight (piece)	3.2625 kg	
EAN	8595580561482	

ADZ332VR

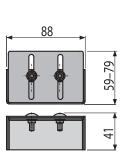
Drainage corner channel 100 mm adjustable, stainless steel



Quantity (packing) ADZ332VR	
Dimensions (piece)	255×255×60 mm
Weight (piece)	1.6851 kg
FΔN	8505580561490

ADZ-P011

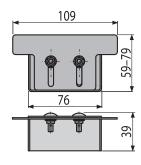
End cap for drainage channel 75 mm, stainless steel





ADZ-P012 End cap for drainage

End cap for drainage channel 100 mm, stainless steel





Quantity (packing) ADZ-P011	
Dimensions (piece)	88×59×41 mm
Weight (piece)	0.157 kg
EAN	8595580561505

Quantity (packing) ADZ-P012	
Dimensions (piece)	109×59×39 mm
Weight (piece)	0.142 kg
EAN	8595580561512

Alca PLAST®

NEW

Overview of drainage channels

75 mm



22



ADZ331V

ADZ-R101 / ADZ-R301



ADZ301V



ADZ-R103 / ADZ-R303



ADZ-R102 / ADZ-R302 ADZ-R104 / ADZ-R304



100 mm

ADZ332V



ADZ302V



ADZ-R121 / ADZ-R321



ADZ-R123 / ADZ-R323



ADZ-R122 / ADZ-R322



ADZ-R124 / ADZ-R324



ADZ331VR



ADZ101VR ADZ301VR



ADZ332VR



ADZ102VR ADZ302VR



ADZ-R301R



ADZ-R302R



ADZ-R121R ADZ-R321R



ADZ-R122R ADZ-R322R



ADZ-R103R ADZ-R303R



ADZ-R104R ADZ-R304R



ADZ-R123R ADZ-R323R



ADZ-R124R ADZ-R324R



ADZ-P003 ADZ-P001



ADZ-P007 ADZ-P005



ADZ-P012



ADZ-P004 ADZ-P002



ADZ-P008 ADZ-P006



23

INDEX

Code	Picture	EAN	Description
A465BLACK-50		8595580562717	Shower waste and trap CLICK/CLACK, black-matt
A516CKM	1	8595580561826	Bath CLICK/CLACK waste and trap with flat overflow, chrome
A516CKM-80	J	8595580561888	Bath CLICK/CLACK waste and trap with flat overflow, chrome
A516CKM-100	J	8595580561864	Bath CLICK/CLACK waste and trap with flat overflow, chrome
A516CKM-120	1	8595580561871	Bath CLICK/CLACK waste and trap with flat overflow, chrome
A516KM	J	8595580561833	Bath CLICK/CLACK waste and trap with flat overflow, chrome
A516KM-80	J	8595580561918	Bath CLICK/CLACK waste and trap with flat overflow, chrome
A516KM-100	j	8595580561895	Bath CLICK/CLACK waste and trap with flat overflow, chrome
A516KM-120	1	8595580561901	Bath CLICK/CLACK waste and trap with flat overflow, chrome
A564BLACK		8595580561420	Bath pop-up waste and trap, with overflow filler, black-matt
A564BLACK-80		8595580561451	Bath pop-up waste and trap, with overflow filler, black-matt
A564BLACK-100		8595580561437	Bath pop-up waste and trap, with overflow filler, black-matt
A564BLACK-120		8595580561444	Bath pop-up waste and trap, with overflow filler, black-matt



INDEX

A4000BLACK 8595580562083 Extension piece DN32, black-matt A710 8595580558833 Flexi pipe 40×40 A720 8595580558840 Flexi pipe 50/40×40/50 8595580558857 A730 Flexi pipe 5/4"×40 plastic A740 8595580558864 Flexi pipe 5/4"×40 metal A750 8595580558871 Flexi pipe 5/4"×32/40 plastic A760 8595580558888 Flexi pipe 5/4"×32/40 metal A770 Flexi pipe 6/4"×40/50 plastic 8595580558895 A780 8595580558901 Flexi pipe 6/4"×40/50 metal A791 8595580558918 Flexi pipe 6/4"×40 plastic A792 8595580558925 Flexi pipe 6/4"×40 metal A793 8595580560867 Flexi pipe 6/4" with reduction to 5/4"×50/40 plastic A794 8595580560874 Flexi pipe 40-32×32-40



INDEX

A7990 8595580520618 Two-component seal 5/4" A7991 8595580520625 Two-component seal 6/4" A7992 8595580522612 Two-component seal 1" A7993 8595580562007 Flexi pipe holder ADZ331V 8595580561468 Drainage channel 75 mm adjustable, stainless steel ADZ331VR 8595580561475 Drainage corner channel 75 mm adjustable, stainless steel ADZ332V 8595580561482 Drainage channel 100 mm adjustable, stainless steel ADZ332VR 8595580561499 Drainage corner channel 100 mm adjustable, stainless steel ADZ-P011 8595580561505 End cap for drainage channel 75 mm, stainless steel ADZ-P012 8595580561512 End cap for drainage channel 100 mm, stainless steel AM101/1500L 8595580554828 Pre-wall installation system for dry build up, height adjustable – for people with reduced mobility **MEDIC ASSISTANT** APZ1S-750 8595580562236 Shower drain with an edge for perforated grids **APZ1S-850** 8595580562243 Shower drain with an edge for perforated grids



INDEX

APZ1S-950 8595580562250 Shower drain with an edge for perforated grids APZ101S-750 8595580562281 Shower drain with an edge for perforated grids APZ101S-850 Shower drain with an edge for perforated grids 8595580562267 APZ101S-950 8595580562274 Shower drain with an edge for perforated grids Shower drain with a stainless steel edge for perforated grids or tile embedding, without odour APZ2022-550 Optimal 8595580559519 trap Shower drain with a stainless steel edge for perforated grids or tile embedding, without odour APZ2022-650 Optimal 8595580559526 trap $Shower \ drain \ with \ a \ stainless \ steel \ edge \ for \ perforated \ grids \ or \ tile \ embedding, \ without \ odour$ APZ2022-750 Optimal 8595580559533 trap Shower drain with a stainless steel edge for perforated grids or tile embedding, without odour APZ2022-850 Optimal 8595580559540 8595580559854 Low trap DN50 for shower drains APZ2012, APZ2022 P138 P142 8595580560485 Extra-low trap DN40 for shower drains APZ2012, APZ2022 **WC Alca MEDIC** 8595580504915 Wall-hung WC for people with reduced mobility

The ALCAPLAST team of specialists is always on hand to help with design, installation and quote project prices!

Czech product ISO 9001:2015





Alca PLAST®

CZECH REPUBLIC

Alca plast, s. r. o.

Bratislavska 2846, 690 02 Breclav tel.: +420 519 821 117 – Sales Dept. CZ tel.: +420 519 821 041 – Export Dept.

fax: +420 519 821 083 alcaplast@alcaplast.com www.alcaplast.com